OWNER'S MANUAL



FEATURES

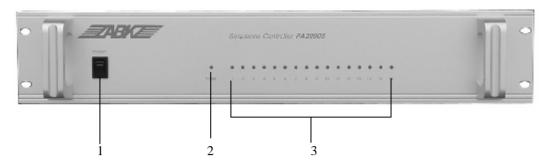
- I Sequentially switching power supply for 16 channels;
- I Auto controlled by a timer or manual operates;
- I 4.5KVA of capacity available.

1

Left blank for memo



FRONT PANEL



- 1 Power Switch (1 is power on and the "power LED" is on)
- 2 Timer control Indicator
- 3 Output Indicators

REAR PANEL

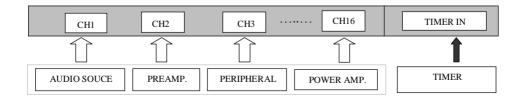


- ①Power supply outlet
- ③Timer link
- (5)Mains Cable

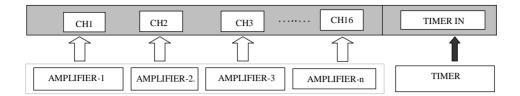
- ② Timer Input
- **4** Fuse

CONNECTIONS

EXAMPLE 1: Switching ON or OFF sequentially for an electrical audio system.



EXAMPLE2: For sequentially switching a series of power amplifiers.



OPERATION

- **1.** Make connections correctly. Notice: The power cable must be connected to the main power directly.
- 2. Switch ON the "power" switch on front panel, the devices under controlled will be switched one by one. Note: In this case, the timer should be disabled.
- **3.** By a timer control, the devices under control will be switched one by one automatically in time. Note: In this case, must set the "power" switch off.

SPECIFICATIONS

Capacity	Total 4.5KVA, 16 channels,
	220V, 10A / channel
Timer In signal	0V (short circuit)
Step time	0.4s~0.5s
Power Requirement	AC 220 -240 V / 20A 50 \sim 60 Hz
Dimensions	485×88×378 mm
Gross weight	6.5 kg
Net weight	5.2 kg

Specifications are subject to be changed without notice.

CAUTION

- When the "Power switcher" is off, please pull out the power cord from the socket.
- Please keep the equipment out of water.
- To reduce the risk of electric shock, do not remove the cover.
- No user parts inside. Refer servicing to qualified service personnel.

DSPPA ACOUSTIC TECHNOLOGY CO. LTD.